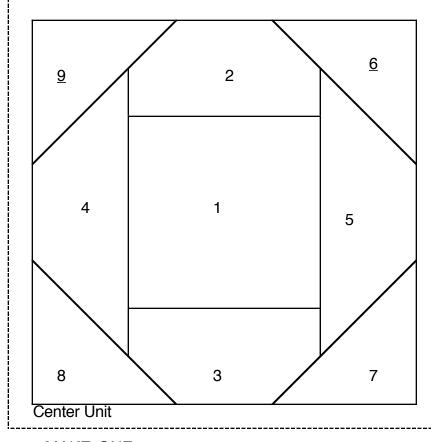
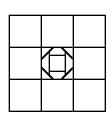


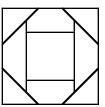
MAKE FOUR

© Carol Doak 2006



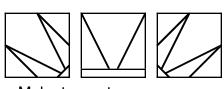
MAKE ONE



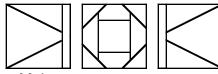


	or Center Unit: Size to Cut 2 3/4" x 2 3/4"	1 Unit 1
2, 3	1 3/4" x 2 3/4"	2
4, 5	1 3/4" x 3 3/4"	2
*[/] indicates	2 3/4" x 2 3/4" [/] to cut the squares and ally to make triangles.	2 d cut them

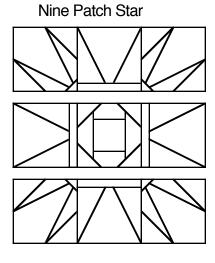
Note: These 9-Patch Star point, center and corner units combine to make a 12" finished size 9-Patch Star block. This is the same premise as my book, <u>Simply Sensational 9-Patch Star Blocks</u>. The units are quick and easy to make, but produce intricate blocks with those sharp points we love to paper piece.

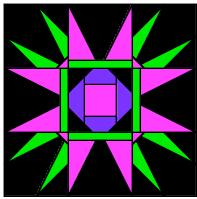



Make two sets



Make one set








12" finished, 12 1/2" unfinished

A Diamond in the Rough Quilt Suggestion



3" check border makes it 42" finished